



The National Digital Literacy Programme (NDLP)

1. The NDLP was launched in March 2020 to help students strengthen their digital literacy and acquire digital skills needed to navigate an increasingly digitalised world.

2. Under the NDLP, every secondary school student will **own a school-prescribed Personal Learning Device (PLD)**. Students may use funds from their Edusave Account to pay for the PLD.

Intended Outcomes of the PLD Initiative

The use of the PLD for teaching and learning aims to:



Support the Development of Digital Literacy



Support Self-Directed and Collaborative Learning



Enhance Teaching and Learning




How will your child/ward use the PLD?




At Hua Yi Secondary School, your child/ward will be using the PLD for

- Active learning in all subjects
- Alternative assessments & authentic learning tasks that require research, digital creation, and collaborative learning
- Basic ICT courses & Coding
- Note-taking and online assignments
- Interdisciplinary project-based learning (JOY)









EARNING WITH A PLD



Supporting Students in the Safe and Effective Use of the Devices

The school has measures in place to enable a safer digital environment for learning with the use of PLDs, e.g.

- School rules on digital device use
- Classroom management and routines
- Cyber Wellness Education in CCE
- Partnering parents/guardians to support students in their use of technology for learning
- Device Management Application (DMA) to support a safer digital environment for learning

SAFE AND EFFECTIVE USE OF DEVIC

School Rules on Digital Device Use

Usage of mobile phones and personal learning devices (PLDs)

Principle:

Responsible use of mobile phones and Personal Learning Device (PLD) is permitted for purposes of learning, or as a mode of parent contact Students should not use mobile phones during school activities, lessons and CCAs (except with permission)



Responsible use of PLDs for learning purposes only

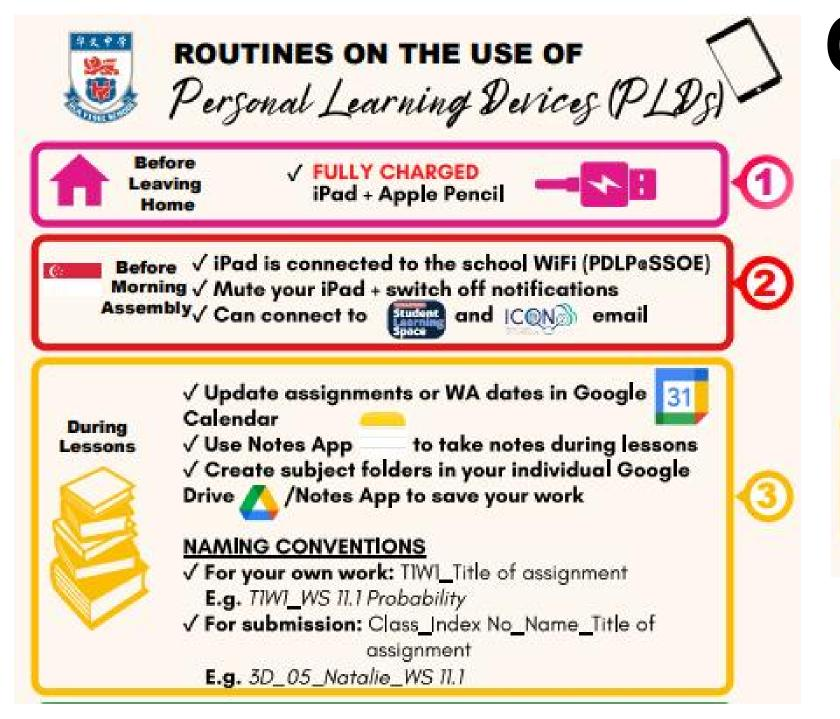


No unauthorised recording in any form (audio or video) is permitted in school.



Seek teacher's permission if you need to use the mobile device for emergency matters.

SAFE AND EFFECTIVE USE OF DEVICES 42



Classroom Management and Routines



Greet

ttendance ttire

Mobile and Personal Learning Devices [PLDs]

nvironment

Start

STAND & GREET YOUR TEACHERS



BE PRESENT & PUNCTUAL FOR ALL CLASSES
BE IN THE CORRECT ATTIRE

KEEP YOUR MOBILE PHONES IN YOUR BAGS

USE YOUR PLDs ONLY FOR LEARNING

CHECK THAT YOUR CLASSROOM ENVIRONMENT IS CLEAN

BE READY TO START LEARNING

- HAVE ONLY NECESSARY MATERIALS ON YOUR D
- **BE READY TO SUBMIT HOMEWORK**
- GIVE YOUR ATTENTION



4.

Cyber Wellness Education in CCE

Educating students on Cyber Wellness

MOE has made significant changes to the Character and Citizenship Education (CCE) curriculum. Cyber Wellness lessons will feature significantly in these lessons.

The broad topics covered in Cyber Wellness are:

- Cyber Use
- Cyber Identity
- Cyber Relationships
- Cyber Citizenship
- Cyber Ethics

Throughout their Secondary School education, students will learn about:

- Balanced use and self control
- Cyber bullying and Upstanding
- How to be a positive influence online
- How to handle online falsehoods
- How to manage social media (peer influence, emotions, echo chambers)
- Online relationship and Online safety (grooming, self disclosure)
- To respect intellectual property rights

Parents'/Guardians' Role

- We would like to partner parents/guardians so that that students are well supported in their use of technology for learning.
- As parents/guardians, you can help in the following ways:
 - Model good digital habits for your child/ward e.g. parents/guardians not using devices during family meals.
 - Know your child/ward well, and have conversations with your child/ward about safe and responsible use of technology.
 - Discuss and come up with ground rules for internet/device usage that both your child/ward and you can agree with.
 - Encourage your child/ward to use productivity tools using his/her PLD, to organise information and simplify tasks for efficiency.

Cyberwellness

Media Literacy Council: https://www.betterinternet.sg/

Free parental control app

Android: https://families.google/familylink/

IOS: https://www.apple.com/sg/families/



Help keep your family safer online

With Family Link, you decide what's best for your family. Easy to use tools allow you to understand how your child is spending time on their device, share location, manage privacy settings, and more.*

AFE AND EFFECTIVE USE OF DEVICE

Additional Resources for Parents

To support you in keeping your child/ward safe online, you may refer to these additional resources:

- Parent Handbooks (I) and (II) on Learning with a Personal Learning Device (shared by the school)
- Parent Kit on Cyber Wellness for Your Child (https://go.gov.sg/moe-cyber-wellness)
- Parent Kit on Raising a Digitally Smart Child (https://go.gov.sg/moe-raising-a-digitally-smart-child)
- Parenting with MOE: Instagram Live session on Raising Digitally Smart Kids (https://go.gov.sg/iglive-raising-digitally-smart-kids)
- Schoolbag article 'Keeping our teens safe online' (https://www.schoolbag.edu.sg/story/keeping-our-teens-safe-online)
- MOE Cyber Wellness Programme (https://www.moe.gov.sg/education-in-sg/our-programmes/cyber-wellness)
- Media Literacy Council's Resources for Parents (https://go.gov.sg/better-internet-sg)
- National Library's Learning & Information Literacy Resources (https://sure.nlb.gov.sg/)
- TOUCH Community Services (https://help123.sg)





DMA Installation

- Your child's/ward's PLD will be installed with a DMA to provide a safer digital environment for learning.
- DMA will be installed after the collection of the device. Students will be guided on the installation.
- The installation of DMA applies to both devices purchased through the school and any student-owned devices that parents/guardians opt for the student to use in lieu of the school-prescribed PLD.
- The DMA will be funded by MOE and will be uninstalled from the device when your child/ward graduates/leaves the school.





In-School DMA Settings (Default)

Schools will determine DMA settings for **in-school use**. As a default, these settings will continue to be in place after school as well:

- MOE and the school will set the level of web content filtering, including filtering out objectionable content or content that may not be conducive to teaching and learning (e.g. social media, pornography, gambling, or websites containing extremist content)
- Students will be able to use the device from 6.00 am to 11.00 pm daily
- The school will determine the apps and programs to be installed to support teaching and learning

OVIDING A SAFER DIGITAL VIRONMENT FOR LEARNING



Providing Parents/Guardians with Greater Choice of After-School DMA Parent Options

The following tables outline the different levels of restrictions, controls, and monitoring for the different DMA options after school hours.

Default	Option A	Option B
n-school DMA settings will continue after school hours	Parents/Guardians can modify the DMA settings after school hours	Parents/Guardians can choose to disable DMA after school hours
For parents/guardians who vant their child's/ward's use of the device to be restricted only to teaching and learning, and prefer to leave it to the school to decide on DMA settings after school hours.	For parents/guardians who want more leeway over the use of the device, and prefer to take charge of the level of restrictions for their child's/ward's use of the device after school hours.	For parents/guardians who do not want their child's/ward's use of the device to be regulated by DMA after school.

- Having default school settings continue after school hours is the best option for parents/guardians who prefer not to, or do not feel ready to manage their child's/ward's device use on their own.
- Parents/guardians can request to change their choice of DMA settings at the start of each Semester.



© мовіцевчаний Providing Parents/Guardians with Greater Choice of After-School DMA Parent Options

	Default	Option A	Option B
Protecting students from objectionable content	MOE/school sets level of web content filtering	Parents/Guardians can apply additional content filtering	No content filtering
Reduce distractions from learning through control of applications	Parents/Guardians and students are <u>unable</u> to install additional applications	Parents/Guardians and/or additional applications after these applications are disconstant.	
Limit screen time	School sets hours during which students are able to use the device online.	Parents/Guardians can modify the amount of screen time	No control over screen time



Providing Parents/Guardians with Greater Choice of After-School DMA Parent Options

	Default	Option A	Option B
Parent/guardian	Provided to allow monitoring of PLD activities after		Not provided
account	school hours		
	Parents/Guardians can translated history after school hours		Parents/Guardians will <u>not</u> be able to monitor or control their child's/ward's use of the device through the DMA after school hours No data* will be collected during use of PLD after school hours



PLD Bundle

The school will be using the Apple iPad 10th Gen 64Gb for teaching and learning.

The school chose this device because of:

- Portability
- Durability
- Teaching & Learning Affordances

Device Bundle includes

- Apple iPad Gen 10
- Apple Pencil Gen 1
- Logitech Case

Your child's/ward's PLD will come with the **Enhanced Device Bundle** which includes*:

- 3-year warranty and 3-year insurance
- 2 repairs or 1 replacement claim

the

*The price of the PLD Bundle may appear to be higher than similar models on the retail market as the price of those devices usually does not include extended warranty and insurance coverage.

DEVICE FUNDING AND INFORMATION

54

Insurance Coverage

The package includes a a 3-year warranty, and 3-year insurance* which includes:

Insurance Coverage	Claimable
• Fire	*2 repairs or 1 replacement
• Lightning	(3-year insurance)
• Power Surges	
 Accidental e.g water spillage, drop etc 	
 Theft due to forcible entry 	
• Robbery	
* Accidental loss will not be covered by	
insurance.	



DEVICE FUNDING AND INFORMATION 55

Technical Support for Students' Devices



Technical support will be provided to students through:

- Service Desk set up in school during breaks and after school on a daily basis.
- Troubleshooting of device issues.
- Solve connectivity issues.
- Collection of devices to be sent for repairs.

56

Funding Support for Singapore Citizen (SC) Students

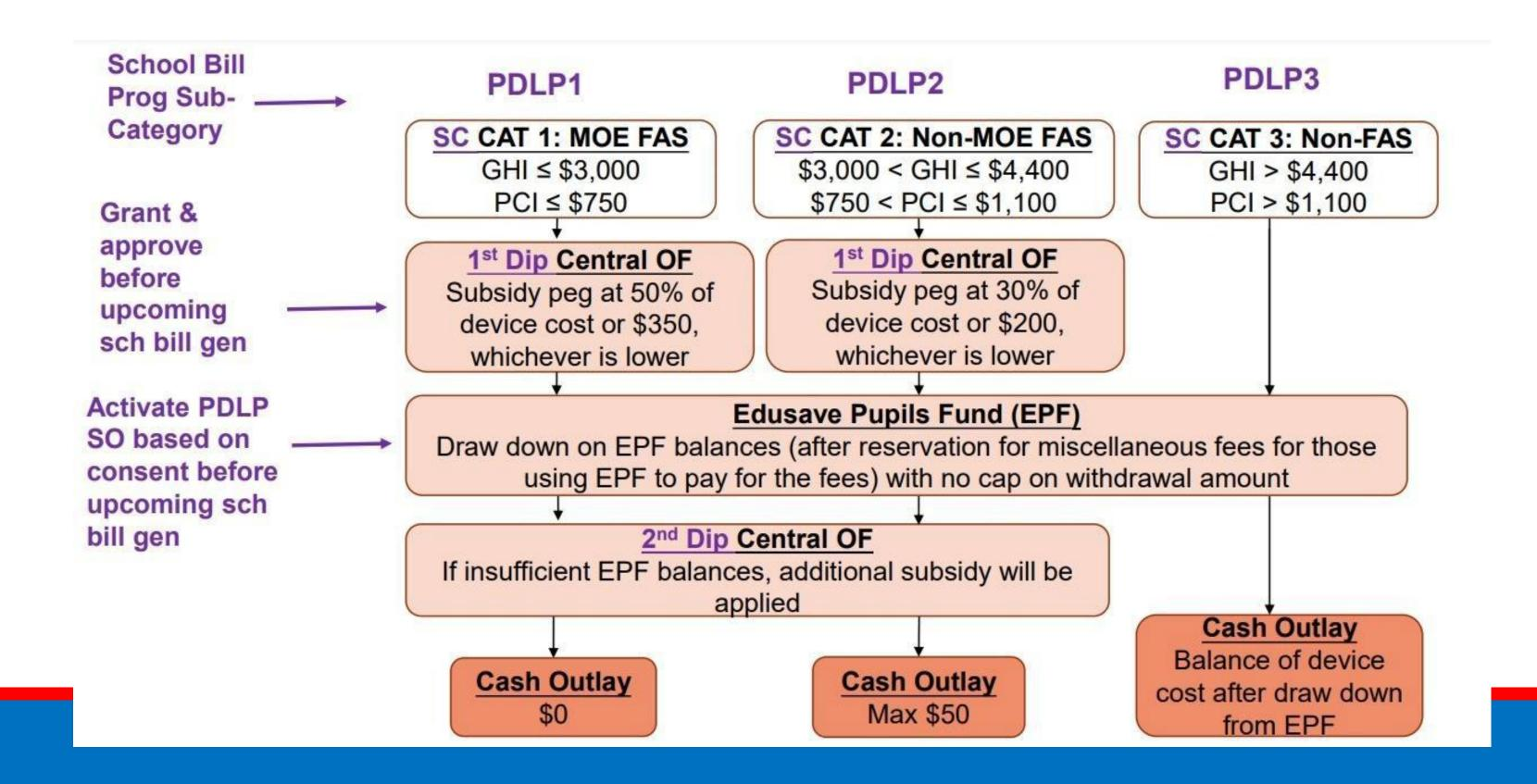
 The cost of the device bundle can be paid using your child's/ward's Edusave account, after setting aside provision for payment of miscellaneous fees.

- To ensure the affordability of devices, MOE has provided Edusave topups of \$200 in 2020 to 2022, and \$300 in 2023, to all eligible Singaporean students in primary and secondary schools.
- This is on **top of the annual \$290** credited into the Edusave account for Secondary School students and \$230 for Primary School students.

DEVICE FUNDING AND INFORMAT

Summary for Singapore Citizen







Funding Support for Non-Singapore Citizen Students



Apple 10th Generation

Apple Pencil

Logitech Case

• Permanent residents (PR) and international students (IS) who need support could apply for subsidies, particularly those whose Gross Household Income (GHI) is below \$4,400 or Per Capita Income (PCI)# is below \$1,100.

• For more details, please approach the school.

#PCI is Gross Household Income divided by the number of household members.

FUNDING AND INFORMATION 59



For Singapore Citizens (SC) Students

Time Frame	Activity
3 rd January 2024	Submit Parental Consent for the Purchase of Personal Learning Device (PLD) via the FormSG link on the previous slide. Parents without access to Singpass can submit their consent via hardcopy, which includes the following: Intent to Purchase Personal Learning Device (PLD); Standing Order for Use of Edusave Account; and
	• Authorisation Form.
End of Term 1 Week 10, TBA	Collection of devices by students

For Permanent Residents / International Students

Time Frame	Activity
18 th January 2024	Submit Parental Consent for the Purchase of Personal Learning Device (PLD) which includes the following: • Intent to Purchase Personal Learning Device (PLD); • Authorisation Letter
TBA	Parent/Guardian to make payment via Giro/PayNow
End of Term 1 Week 10, TBA	Collection of devices by students

62

Collection of Devices

Your child/ward will be collecting his/her device in school in Term 1 Week 10.

If you would like to verify the condition of the device during collection with your child/ward:

- You may arrange to collect the device at the vendor's service/collection centre* or appoint an adult proxy to do so.
- Your child/ward would need to bring the device to school and arrange for the school's IT department to install the DMA.

Please approach the school for further advice or clarification if you would like to make this arrangement.

* Parents/Guardians (or adult proxy) will <u>not</u> be able to collect the PLD from the school.

WHAT'S NEXT

